


## Hand Sanitizer Stand<sup>™</sup> - HST Series

- 1. Connect Upright to Base bushing using large Philips head screw provided.
- 2. Connect the hand sanitizer holder to the top of the upright using the flat head Phillips head screw provided.
- 3. Loosen the knob clamp (if needed), by turning the knob counter-clockwise and place the base of your hand sanitizer bottle into the tray. Tighten the knob clamp, by turning the knob clockwise, to secure the sanitizer bottle in place.
- **4. FOR TELESCOPIC UPRIGHT ONLY**: Loosen the clutch by turning it 1/4 turn counter-clockwise, raise or lower the upright as needed, then turn the clutch 1/4 turn clockwise to lock the height of the upright.







HST-X-SO-S shown



HST-TP-RD-S shown