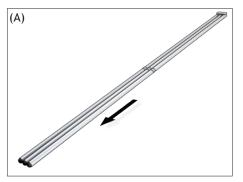
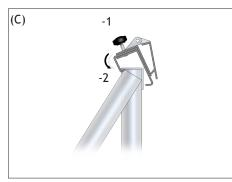
Display Easel

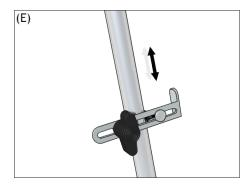
- 1. Adjust telescopic leg length (fig. A).
- 2. Open easel (fig. B).
- 3. (if using top bar) Unscrew knobs until they are almost out (fig. C-1), then hook back of top bar into easel (fig. C-2).
- 4. Swing top bar downwards to hook into easel and retighten knobs (fig. D).
- 5. Adjust lower canvas supports (fig. E).











Applicable Products:

350, 350B (without top bar) 350TZ, 350TZB (with top bar)

