Bag Racks

- Telescopic models available
- 40" high, 24" long arms, finial top.
- 3 base styles and 2 finishes available

· Provide attractive advertising

· Weight: 6 lbs.





Round Base

SBR1 with **SWBWL** signholder

Specify: Model

Model	Color	Description		
SBR1	Silver	er 12" Square base		
SBR2	Silver Travel base*			
SBR3	Silver	11" Round base		
SBR7	Black	12" Square base		
SBR8	Black	Travel base*		
SBR9	Black	11" Round base		
SWBWL	- B or - S	Wire signholder accessory		
EBGX	*Bag availa	*Bag available for travel models		

Travel Base

Telescopic uprights add a -TP example: SBR1-TP SWBWL Specify: -B Matte Black -S Satin Silver



Simple Clamp Stands

Single sided
 Telescopic pole
 Several base choices

Specify: Pole - Base - Clamp* - Color*

Pole			Clamps*			
C2	2 section	38" - 72"	-1 Black plastic, opens 1-1/4"			
C3	3 section	36" - 96"	-2 Plated steel opens 2"			
Weid	ihted steel bas	ses	Color*			

	10"		(1 (0))		_	ш
-SQ	12"	square	(1/8'')) -	5	lbs

-SQ2 16" square (1/8") - 9 lbs. -RD 11" round (3/16") - 5 lbs.

-RD2 13" round (3/16") - 8 lbs.



- -B Matte Black
 - *Doesn't affect price

Bag Racks & SignHolders™

Retail Displays

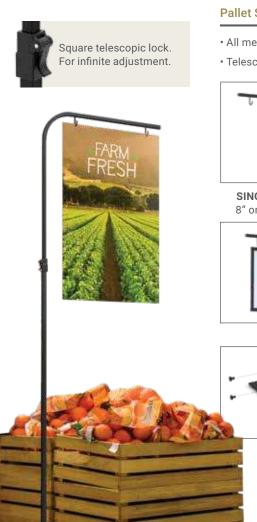
PLT-PX1 Pallet SignHolder

- 8-1/2" x 11" aluminum frame
- Pole telescopes 26" to 50" high
- 3/16" x 4" x 14" shovel base
- Satin silver finish



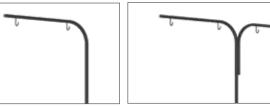
Model	Description
PLT-PX1H	Horizontal Frame
PLT-PXIV	Vertical Frame

Retail Displays



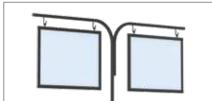
Pallet Stand

- All metal built to last Matte black powder coated
- Telescopic to 78" high
 Reinforced steel base



SINGLE 18" arm with 8" on center J hooks.

DOUBLE 18" arms with 8" on center J hooks.



Optional Framettes™ 14" w x 11" h



Square Base

PLTV-1

Shovel Base







PLTQ1F with PBH

Specify PLT

Base Description

- 10" Square Steel Base 3/16"
- 4" x 12" Shovel Base 3/16"

Arm

- Single Arm
- Double Arm

Holder

- J Hooks Only
- 14"W x 11"H Framette

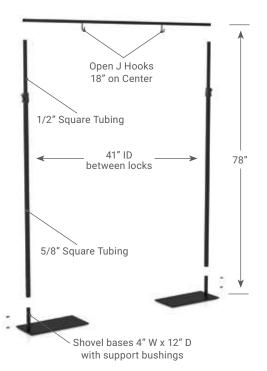
Custom Requests Encouraged

PLTQ1



Stellar Pallet Stands™

Retail Displays



Two Sided Pallet Stand- Model PLT2U1

- Square steel, telescopic 78" high
- Innovative locking mechanism
- Two open J hooks on 18" centers
- Inside dimension 41" wide
- Heavy 4" W x 12" D shovel bases
- Internal base support bushings



Offers:

Terrific for Big Box Stores
Designed for High Traffic Areas





Full Logistic and Rollout Support Services